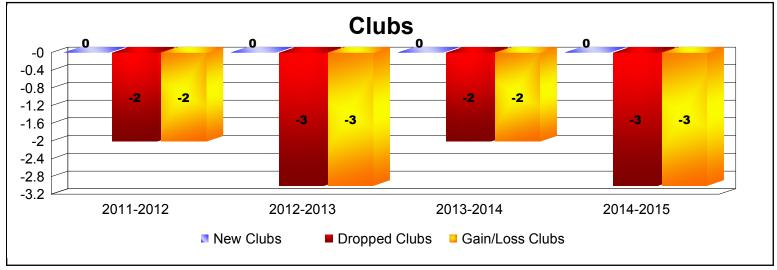
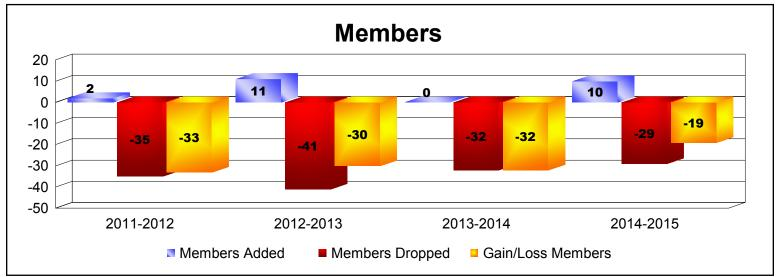
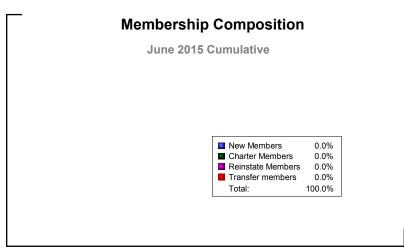
**Disbanded Districts**As of June 2015 Cumulative

Year	New Clubs	Dropped Clubs	Gain/ Loss Clubs	New Members	Charter Members	Reinstate Members	Transfer Members	Total Member Added	Total Members Dropped	Gain/ Loss Members
2011-2012	0	-2	-2	2	0	0	0	2	-35	-33
2012-2013	0	-3	-3	10	0	1	0	11	-41	-30
2013-2014	0	-2	-2	0	0	0	0	0	-32	-32
2014-2015	0	-3	-3	0	0	10	0	10	-29	-19
Average	0	-3	-3	3	0	3	0	6	-34	-29









MBR0065 Page 1 of 1 9/15/2016 10:45:42AM